Framingham Heart Study

Original Cohort Exam 8

05/01/1962-12/14/1966 N=4030

Exam Form Version

6-62 Epidemiology Study Part 1: History, Part 2: Physical examination, Exam VIII Code Sheet: Card No. 1 & Exam VIII Code Sheet: Card No. 2
12-62 Exam VI Code Sheet: Card No. 4

Notes on Framingham Heart Study Main Exam Data Collection Forms

Multiple versions of each exam form were used at the time of data collection. However, only one version of each exam form has been provided in the samples below. The other versions, which can be found in the participants' charts, have the same variables as the sample exam forms, but may be placed in a different format.

On some of the sample exam forms, the same variable may be found on two different data sheets. An example of this would be variable "FA159" on original cohort exam 8, which is "Signs of CVA: Aphasia." This variable appears both in the physical examination and Exam VIII Code Sheet Card No. 4. The reason for the reappearance of variables is that one data sheet was used for collection of the data, while the other was used to enter the data into the computer. Variables appearing more than once on an exam form should hold the same value in both places for that particular participant.

PHS-1446-14 (6-62) DEPARTMENT OF HEAL TH, EDUCATION, AND WEL PUBLIC HEAL TH SERVICE	FARE		M HEART DI IOLOGY STU DNE – HISTO VIII	IDY	FORM APF BUDGET E	PROVED	0. 68-R433
.ME (LAST)	(FIRST)	• •	PRESENT AGE	DATE LAST EXAM. FA30	DATE T EXAM	1 1	NUMBER ID
1. HOSPITALIZATION SINCE	LAST EXAMINA	TION					
None <u>a.</u> FAGI	- FA88	Month - Yea	ır	Name and Locatio	n of Hospi	tal	Days Lost
<u>ь</u>					1 A.		
2. ILLNESS AND/OR VISITS	TO DOCTOR (Exc	clude those in Secti	on 1. above)		· · · · · · · · · · · · ·	····	<u>.</u>
<u> </u>	Reason			Doctor		Month	a - Year
None							
c. Tests done (check	c)	ECG		Chest X-Ray	I .	G.I. Ser	ies 📋
1. Result							
3. MEDICINES USED				How Long?		Cur Yes	rently No
a. _ + Digitalis	FAIL		-				
b. - + Nitrites	FAILT	·			-	-	
c. <u> </u>	FA118						
d. _ + Diuretic	FAII9						
None e. — + Hypotensive	FAIDO			-		-	
f. - + Hypocholestero	FAIDI			· .			
g. _ + Anticoagulant	FAIZZ						
h. - + Thyroid (Specify	EA122			·····			
i. – + Antibacterial (S	pecify) FAI	24		······			
4. DIET	···· · · · · · · ·	Туре	·	How Long	1?	Curr Yes	rently No
- + Have you follow a diet?	ed	FAI25/FA	127	FA126/FA	128'		
5. DIABETES	· · · · · · · · · · · · · · · · · · ·			/11	1100		
a. - + Do you have dia	thete's?	FAI29	<u></u>			<u> </u>	
1. Treatment:	Diet only	0ral medication		Insulin	`	(Spe	cify)
b. Family members	5	50,00					
<u> </u>	(State relationsh					······	
a. _ + Periods have st	onned:	At age	FA	131			
b. Cessation was:	Natural	Surgical [ve to radiation		132	
1. Ovaries remo		One		· · · · · · · · · · · · · · · · · · ·	known		+134
c. — + Hormone therapy	v: How	long?		FA136	FAB		rently
FOOD INTAKE							Blood Drawn

ţ

-

ł

i. A

		ORY - EXAM VIII, Continued					<u> </u>
7. SMOI			D			F70 11 1	
FA 137	a. +	b. Do you smoke now? No. cigarettes/day	Proportion smoked (ci	rcle) ³ / ₄	1/2 1/4	FA 14)
FA138	3_1.	Use filter: No 🗌 Yes 🗌 2. Inhale:	No 🗌	Yes 🗌	FA139		
	с.	Smoke cigars: No 📋 Yes 🗌 d. Smoke pipe:	No 🗌	Yes 🗌	FAIHI		
8. SYM	PTOMS	OF CONGESTIVE HEART FAILURE					
None	a.	Dyspnea b. Paroxysmal on exertion nocturnal dyspnea		c. Ankl edem		-	
· _ J	ь. _ +	Examiner believes subject had CHF since last examination		FAIND	L ·		
9. CHE	ST DIS	COMFORT					
	a. +	Have you had any chest discomfort with exertion or excitem	ent?				
	<u>b.</u> +	Does it ever occur when you are quiet or resting?					
		Date of onset:	Radiat	es to:	<u></u>		
		Location:	Reliev	ed by:			
		Туре:	Freque	ncy:			
	c.	Usual duration:					
	_ +	Examiner believes subject has angina pectoris	FAIH	3			
	d. _ +	Had episode of prolonged chest pain: Describe			· ·		
	_ +	Had episode of prolonged chest pain: Describe			[.]	•	
·	- +	Had episode of prolonged chest pain: Describe			· · · ·		
	- +	Had episode of prolonged chest pain: Describe Examiner believes subject had coronary insufficiency	FAH				~~
	_ + 		FA 14 FA 14		· · · · ·	•	· ~ ~ ~
10. CV4	- + 	Examiner believes subject had coronary insufficiency			· · · · · · · · · · · · · · · · · · ·		~~
10. CV/	- + 	Examiner believes subject had coronary insufficiency Examiner believes subject had a myocardial infraction			· · · · · · · · · · · · · · · · · · ·	· · · · · · · · · · · · · · · · · · ·	
10. CVA	- + - + - + f. - + A (New	Examiner believes subject had coronary insufficiency Examiner believes subject had a myocardial infraction or Recurrent)				•	· · · · · · · · · · · · · · · · · · ·
10. CV4	- + - + - + f. - + A (New	Examiner believes subject had coronary insufficiency Examiner believes subject had a myocardial infraction or Recurrent) Noted weakness or paralysis of extremities: Describe	FAI		· · · · · · · · · · · · · · · · · · ·	•	·
	-+	Examiner believes subject had coronary insufficiency Examiner believes subject had a myocardial infraction or Recurrent) Noted weakness or paralysis of extremities: Describe Examiner believes subject had a new stroke			· · · · · · · · · · · · · · · · · · ·		· · · · · · · · · · · · · · · · · · ·
	$-+$ $-+$ f_{+} $-+$ a_{+} a_{+} $-+$ b_{+} $-+$ $RIPHEF$	Examiner believes subject had coronary insufficiency Examiner believes subject had a myocardial infraction or Recurrent) Noted weakness or paralysis of extremities: Describe Examiner believes subject had a new stroke RAL VASCULAR DISEASE	FAI		· · · · · · · · · · · · · · · · · · ·	•	· · · · · · · ·
	$-+$ $-+$ f_{+} $-+$ a_{+} a_{+} $-+$ b_{+} $-+$ $RIPHEF$	Examiner believes subject had coronary insufficiency Examiner believes subject had a myocardial infraction or Recurrent) Noted weakness or paralysis of extremities: Describe Examiner believes subject had a new stroke RAL VASCULAR DISEASE Has calf pain while walking: Distance	FA 14 7 A 146				
	-+ $-+$ $-+$ $-+$ $-+$ $-+$ $-+$ $21PHEF$ $-+$	Examiner believes subject had coronary insufficiency Examiner believes subject had a myocardial infraction or Recurrent) Noted weakness or paralysis of extremities: Describe Examiner believes subject had a new stroke RAL VASCULAR DISEASE Has calf pain while walking: Distance	FAI			· · · · · · · · · · · · · · · · · · ·	

ŧ

.

PART TWO - PHYSICAL EXAMINATION

A. SIGNS LEADING TO A DIAGNOSIS OF HEART DISEASE

L. CHES	ST											
A148	α,		Abnormal				Desc	ribe		CO	MMENTS	
9 Normal	. b.	Breath Sounds Normal	Abnormal				Desc	ribe				
FAI50) . .	Rales	Present				Туре					
2. SYST	OL	IC MURMURS (Patient	Recumben	t)							· · _ · · · _ · · · · · · · · · · · · ·	
<u> </u>		AREA			GR	ADE						
	a.	Apox FA151	1	2	3	4	5	6				
None	ь.	Midprecordium	1	2	3	4	5	6				
	с.	Left base	1	2	. 3	4	5	6	· ·			
	d.	Right base FA152	1	2	3	4	5	6	7			
	e.	ls this a significant murmur?	No 🗌 Yes 🗍	lf •	yes," de	es cribe			**			•
						·						····
3. DIAS	то		153				· · · ·				· · · · · · · · · · · · · · · · · · ·	· · · · · · · · · · · · · · · · · · ·
3. DIAS		AREA			GRA					· · ·	· · · · · · · · · · · · · · · · · · ·	
	a.	AREA Mitral	153	1	2		3	4		· · · · · · · · · · · · · · · · · · ·	· · · · ·	·····
3. DIAS	а. Ь.	AREA Mitral Aortic	153	1			3 3	4		· · ·		
	а. Ь.	AREA Mitral	153		2			4		-		
None	а. Б. D	AREA Mitral Aortic Describe: EN	153		2			4			· · · · · · · · · · · · · · · · · · ·	······································
None	а. Б. D	AREA Mitral Aortic Describe:	153		2		3 MS in M	4				
None	а. Б. D Оме	AREA Mitral Aortic Describe: EN	153		2 2	(C)	3 MS in M	4 ACL) 3 4			· · · · · · · · · · · · · · · · · · ·	
None	а. Б. D ОМЕ Ча.	AREA Mitral Aortic Describe: EN Liver palpable No Other FA155	153		2 2 1	(C)	3 MS in A 2	4 ACL) 3 4 De			· · · · · · · · · · · · · · · · · · ·	
None	D D D ME Ha. b.	AREA Mitral Aortic Describe: EN Liver palpable No Other FA155 abnormality None	153 	1	2 2 1	(C)	3 MS in M 2 Describ	4 ACL) 3 4 De			· · · · · · · · · · · · · · · · · · ·	

B. SIGNS OF A CEREBROVASCULAR ACCIDENT

	1. Aphasia FA159	None	Present
None	2. Hemiparesis FA160	None	L. 🗌 R. 🗌
	3. Hyperreflexia FA16	None	L. 🗌 R. 🔲
FA162	4. Pathological reflexes	None	Present 🗌

FA163^{5.} Other significant pathological signs: None Describe:

Pa	a	e	4
----	---	---	---

PHYSICAL EXAMINATION, EXAM VIII, Continued

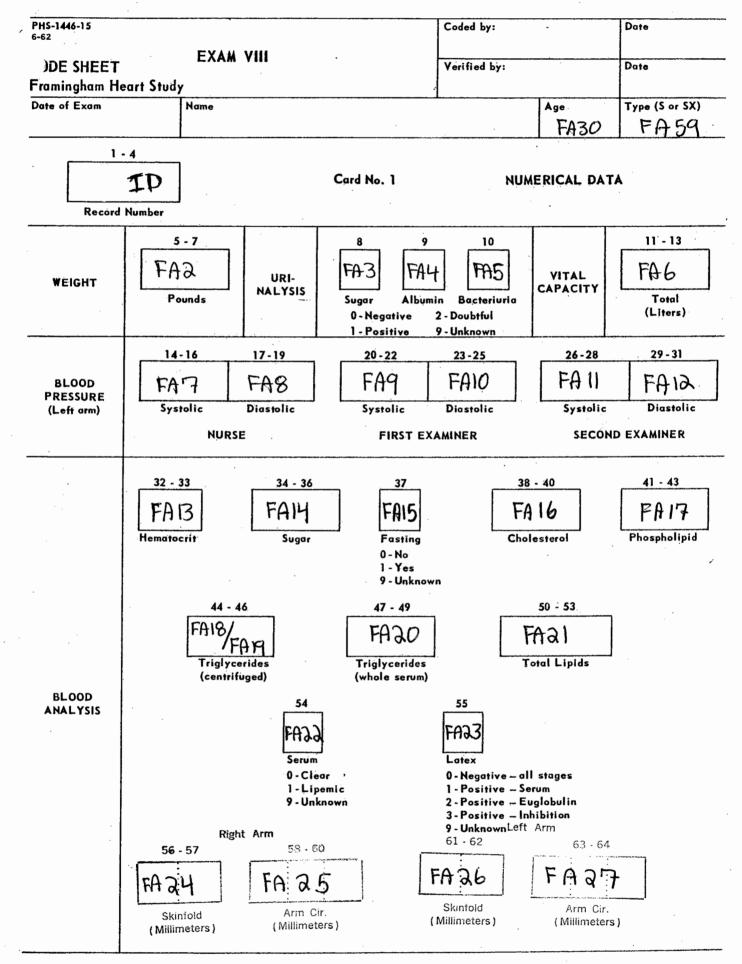
	C. GENERAL CHARACTERISTICS		
1. EYES	EAU L	COMMENTS	······································
Normal	a. FNICI Arcus Senilis No Yes Grade 0 1 2 b. FNICS No L. R. Size mm		
2. XANT	HOMATA FALLO		· ···
None	Present Describe:		
3. BREA	STS FAILT	······································	
Norma I	Abnormal 📋 Describe:		•
4. THYR	oid FA168		<u></u>
	a. Scar present, otherwise normal		
Normal	b. Nodule(s) present Single Multiple		

NOTES:

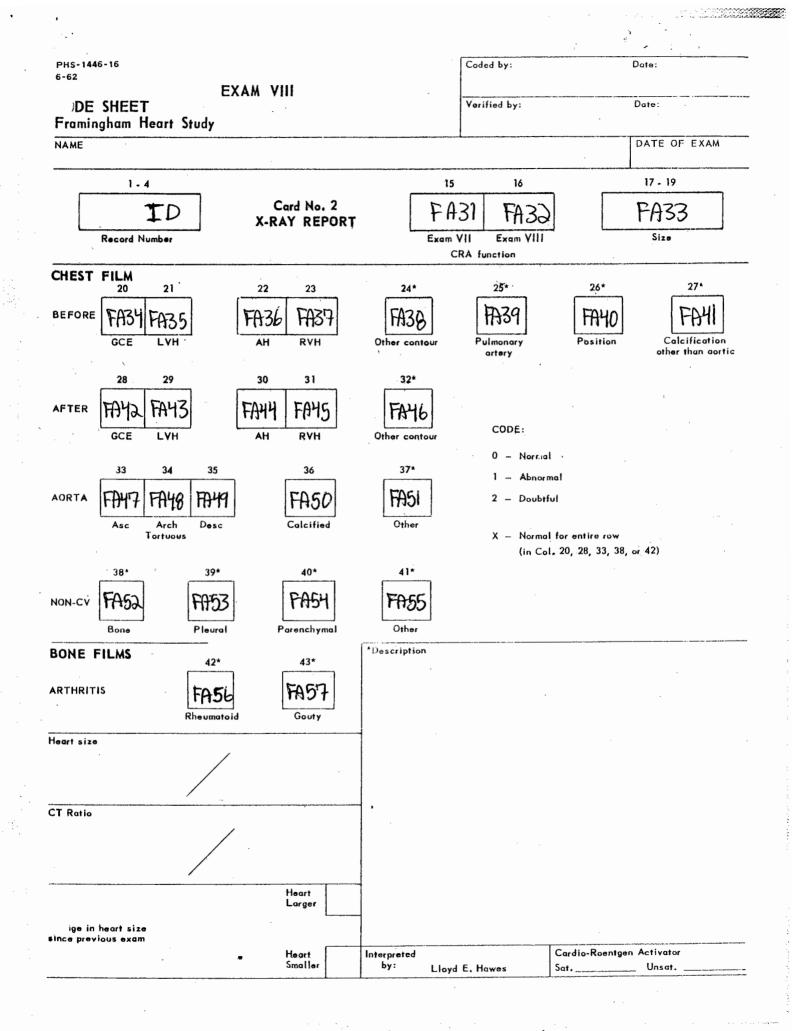
D. CLINICAL DIAGNOSTIC IMPRESSION

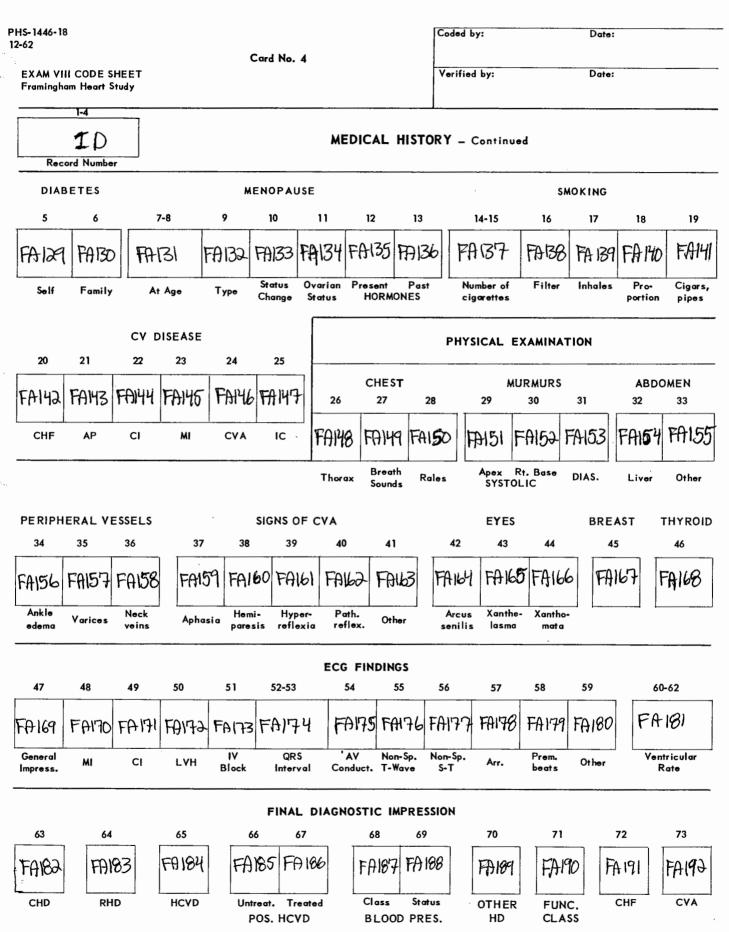
I. CARDIOVASCULAR IMPRESSION	SECOND OBSERVER'S IMPRESSION
a.	
ь.	
с.	
d. Functional class: Y	
. NON-CARDIOVASCULAR IMPRESSION	
a.	
ь.	· · · · · · · · · · · · · · · · · · ·
с.	
SIGNATURE OF EXAMINER	SECOND OBSERVER

**



.





.

and the Week Correct of